Unit 2: Controlled assessment (9 hours)

40%

0%

12%

AC1.1 Nutrition: Describe functions of nutrients in the human body.

Fruits & Vegetables

- Eat 5 portions s a day!
- Choose a variety
- Provides fibre for healthy digestion
- Provides vitamins and minerals for healthy body functions and immune system

Fatty and Sugary Foods

- These are the danger foods!
- They are not part of a healthy diet
- Eat them only occasionally
- Eating too much fatty and sugary processed food is linked to increased risk of weight gain/obesity, diabetes, tooth decay and cardiovascular disease

Beans, Pulses, Eggs, Meat, Fish

- Provide protein for growth, repair and maintenance of body cells
- Choose a combination of plant proteins
- · Avoid eating too much processed meat like bacon and sausages as these are linked with increased risk of bowel and stomach cancer

Starchy Foods

- Provide slow release carbohydrate used by the body for energy
- Choose wholegrains for increased fibre (good digestion, reduced risk of heart disease)

Eatwell Guide se the Eatwell Guide to help you get a balance of healthier and more sustainable

8%

- **Dairy Foods**
- Provide calcium for healthy bones, teeth and nails
- The body needs Vitamin D to absorb calcium effectively

Portion Control!

38%

Healthy diets not only have the correct balance, but have the right portion sizes. Here is a 'handy' guide... Vegetables = double cupped palm. Grains/Starches = clenched fist. **Protein** = palm of hand. Fruits = clenched fist. Thumb = fats.

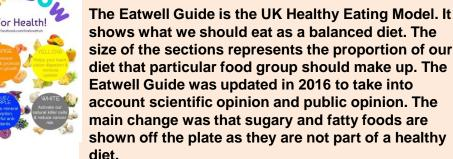


Water Intake

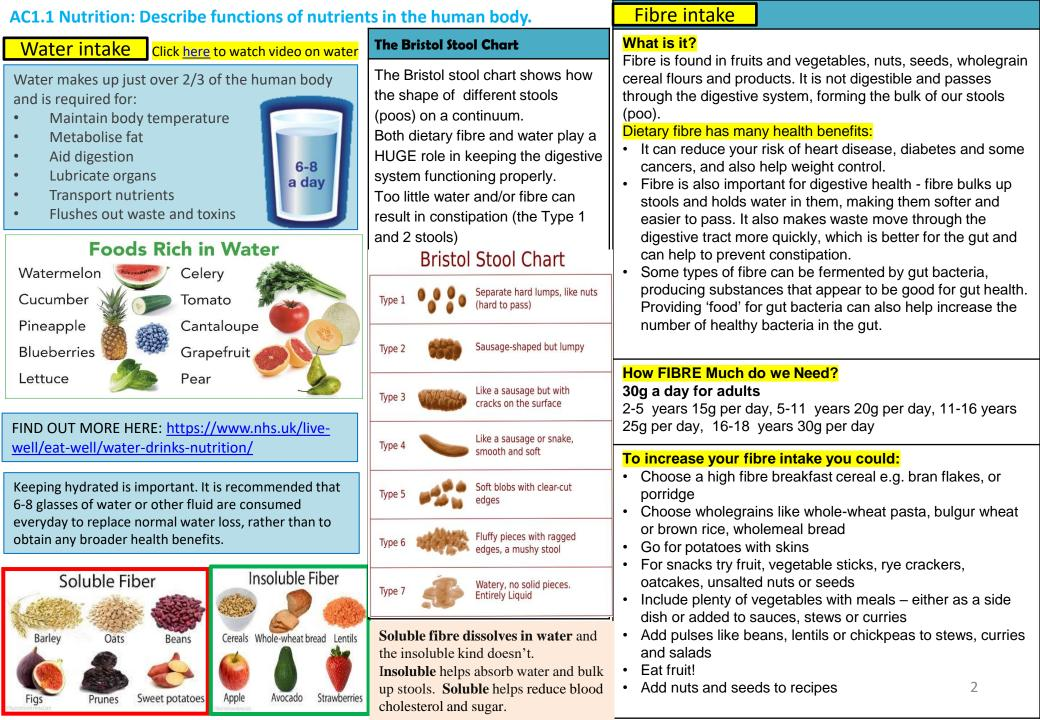
A balanced diet must include water, it is required for nearly all brain and other bodily functions See slide 2 for more details on water

Oils & Spreads

1% Provide fat soluble vitamins A,D,E & K Are high in calories & energy so keep use to a minimum It is recommended to choose unsaturated oils like olive oil



shows what we should eat as a balanced diet. The size of the sections represents the proportion of our diet that particular food group should make up. The Eatwell Guide was updated in 2016 to take into account scientific opinion and public opinion. The main change was that sugary and fatty foods are shown off the plate as they are not part of a healthy



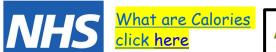
AC1.1: Reference Intake

The NHS recommends the following intake of each nutrient per dav:

achene per ady.			
Nutrient	Amount	Calories per gram	The amount of energy in an item of food or drink is measured in calories. When we eat and drink more calories
Energy (calories)	2,000kcal		than we use up, our bodies store the excess as body fat. If this continues, over time we may put on weight. As a guide, an average man needs around 2,500kcal (10,500kJ) a day to maintain a healthy body weight. For an average woman, that figure is around 2,000kcal (8,400kJ) a day
Carbohydrate of which sugars	At least 260g 90g	4kcal	
Protein	50g	4kcal	
Fat of which saturates	Less than 70g Less than 20g	9kcal	

As you can see below we need much less of the micronutrient: Vitamins and minerals. There are slight differences between males and females.

Nutrient	Males		Females	
Vitamin A	0.7mcg		0.6mcg	
Vitamin D	10mcg			
Vitamin E	4mg		3mg	
Vitamin K	1mcg per kg of body weight			
Vitamin B	Thiamin: 1mg Riboflavin: 1.3mg Vitamin B12: 1.5mcg		Thiamin: 0.8mg Riboflavin: 1.1mg Vitamin B12: 1.5mcg	
Vitamin C	40mg			
Sodium (Salt)	Less than 6g			
Iron	All (M) (F) 19-50yrs 14.8mg / 50 8.7mg		yrs 14.8mg / 50yrs+ 8.7mg	
Calcium	700mg			



Adult reference intakes

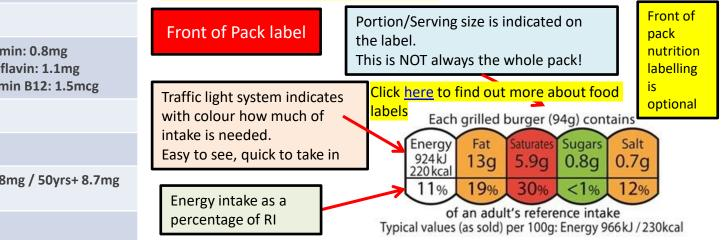
Unless the label says otherwise, RI values are based on an averagesized woman doing an average amount of physical activity. This is to reduce the risk of people with lower energy requirements eating too much, as well as to provide clear and consistent information on labels.

As part of a healthy balanced diet, an adult's reference intakes ("RIs") for a day are:

- Energy: 8,400 kJ/2,000kcal
- Total fat: 70g
- Saturates: 20g
- <u>Carbohydrate</u>: 260g
- Total sugars: 90g
- Protein: 50g
- <u>Salt</u>: 6g



Red colour coding means the food or drink is high in this nutrient and we should try to have these foods less often or eat them in small amounts. Amber means medium, and if a food contains mostly amber you can eat it most of the time. Green means low, and the more green lights a label displays the healthier the choice.



Current Healthy Eating Advice

5 cubes

Salt intake



8 Tips for Healthy Eating!

- 1. Eat more fibre
- 2. Eat more fruits and Vegetables
- 3. Eat more oily fish
- 4. Eat less salt
- Eat less fat 5.
- Eat less sugar 6.
- Choose wholegrains
- Drink 6-8 glasses of water 8.

per day

What counts as 5 A Day?

ame

For kids, the amount they should eat depends on their size and age. As a rough guide, one portion is the amount they can fit in the palm of their hand.

For adults, a portion is 80g fruit of vegetables or 30g of dried fruit.

Healthy Eating Guidelines in the UK are set by Public Health England





2016 Update from Public Health England - The latest advice on Vitamin D intake

1	< >	
	Click	<mark>here</mark> to find out more about salt
}		Target Maximum Salt Intake (gr
onths		less than 1g daily
		4

What is the new vitamin D advice?

The new advice from PHE is that adults and children over the age of one should consider taking a daily supplement containing 10mcg of vitamin D, particularly during autumn and winter.

People who have a higher risk of vitamin D deficiency are being advised to take a supplement all year round.

SACN's review concluded that these at-risk groups include people whose skin has little or no exposure to the sun, like those in care homes, or people who cover their skin when they are outside.

People with dark skin, from African, African-Caribbean and South Asian backgrounds, may also not get enough vitamin D from sunlight in the summer. They should consider taking a supplement all year round as well.

7 cubes

ASE	raiger maximum sair mrake (grams)
0 to 6 months	less than 1g daily
7 to 12 months	1g per day
1 to 3 years	2g per day
4 to 6 years	3g per day
7 to 10 years	5g per day
From age 11 onwards	6g per day (as for adults)

AC1.3 Explain characteristics of unsatisfactory nutritional intake.

	Nutrient	Source	Function (need for)	Effects too little (deficiency)	Effect of too much (access)	
	Carbohydrates <mark>Click <u>here</u> to see a video.</mark>	Starches – found in cereal grains such as rice, wheat, oats, plus starchy tubers (potatoes and sweet potatoes) and vegetables (carrots, beets, corn) Sugars – lactose found in milk and dairy, fructose found in honey, fruits and some vegetables (peppers, tomatoes etc.)	Two types: 1. Starchy (complex) provide energy when broken down – slow release energy to the body (wholegrain provide slower release carbohydrates) 2. Sugary (simple) provide quick release energy to the body's' cells.	Deficiency of carbohydrates is extremely rare in the UK. Long term lack of carbohydrates in the diet can cause Ketosis – a condition where the body switches to using protein as an energy source. Visible symptoms- lack of energy and weight loss. Non- visible symptoms- Not enough fibre from wholegrains foods leads to constipation and other intestinal problems.	If not used for energy it becomes stored as fat. Visible symptoms weight gain and obesity. Non- visible- eating too much non refined(white carbs) leads to tooth decay, raising blood sugar levels and type 2 diabetes.	
MACRONI ITRIENTS	Proteins ^{Click <u>here</u> for video}	Come from both plant and animals sources. Protein is needed for growth and repair of body cells. Source of		 Visible symptoms- Wasting of muscle & muscle loss Oedema – build up of fluids in the body Slow growth in children Severe deficiency leads to kwashiorkor (bloating of the stomach) Non-visible symptoms- weaker immune system which needs protein to function properly. 	Visible symptoms excess stored as fat, lead to weight gain and obesity. Non-visible symptoms- Puts a strain on how well the kidneys work.	
	FatS Click here for video Click here for video Click here for more info		Fat is a term used to describe lipids – this can refer to solid fats and oils. Fat is broken down by the body and used for energy as a concentrated source. Also used to provide warmth when stored under the skin. Is a dietary carrier of fat soluble vitamins A, D, E & K. Two types of fats: Unsaturated and saturated (see below). Saturated Fat:	Visible symptoms- Weight loss over time as the body uses stores of fat. Person feels cold as fat under skin acts as insulator. Non-visible symptoms- Bruising of the bones as they are not protected. Lack of fat in the diet can lead to deficiencies of fat soluble vitamins A, D, E & K.	Common issue in the UK Visible symptoms- Stored under the skin in adipose tissue cells, which leads to disease such as type 2 diabetes, obesity and heart disease and high bloody pressure. Non-visible symptoms- Internal organs store fat which prevents them working properly. Fat blocks arteries.	
		m temperature.	Solid at room temperature.			

- Mainly from non-animal (plant) sources.
- Can lower blood cholesterol.

- Mainly from animal sources. *With the exception of palm and coconut oil.
- Causes <u>high</u> blood cholesterol.

AC1.1 Nutrition: Describe functions of nutrients in the human body - MICRONUTRIENTS Click here to watch a video on Vitamins and minerals

Vitamins and Minerals are chemicals found naturally in food. With the exception of Vitamin D, which can be manufactured	Water Soluble	Needed For (function)	Found In	Deficiency/ Excess AC1.3 Explain characteristics of unsatisfactory nutritional intake.
through the action of sunlight on the skin, vitamins cannot be made by the body, and must be provided by the diet. They are needed in minute (tiny) amounts to perform specific functions and fall into two different classes: Water Fat	C Antioxidant	Normal structure and function of connective tissue e.g. collagen. Helps healing process. Antioxidant (protects from free radicals). Helps absorb iron in the body. Improves immune system.	Main sources from plants – fruits and vegetables. Milk and liver contain small amounts.	Deficiency - Scurvy, very rare symptoms include bleeding gums, wounds not healing properly, tiredness. Lack of vitamin C effects absorption of iron. Excess is eliminated from the body within 24 hours so not a problem. However large amounts can cause stomach pain and diarrhoea.
SolubleSolubleCAB groupD	B1 Thiamin	Normal function of the nervous system and heart. Releases energy from carbohydrates.	Whole grains, meat, flour and breakfast cereals.	<u>Deficiency</u> -Beri-beri (disorder of the nervous system). <u>Excess</u> -body excretes it. Very rare unless taking supplements.
E K	B2 Riboflavin	Release of energy from carbohydrates, fats and proteins. Maintains healthy skin, eyes, nervous system and mucous membranes.	Milk, eggs, green vegetables, cererals.	<u>Deficiency</u> - Dry cracked skin around the mouth and nose. <u>Excess</u> -body excretes it.
Free Radical Free Radicals Antioxidant (donating an electron) Radicals	B3 Niacin	Energy releasecarbohydrates, fats and proteins. Maintains healthy skin, digestive system and nervous system.	Milk, eggs, cheese, meat.	<u>Deficiency-</u> disease pellagra. Symptoms can include dermatitis, dementia and diarrhoea. <u>Excess</u> -Can cause liver damage
Essentially, damaged oxygen molecules with an extremely unstable atomic structure. They attack fats and proteins all over the	B9 Folate	Works with B12 to make red blood cells and nervous system. Reduces risk of nervous defects in unborn babies.	Green leafy vegetables.	<u>Deficiency-</u> can lead to anaemia. Symptoms can include insomnia, depression and forgetfulness. <u>Excess</u> -body excretes it.
body, especially those in membranes that line the blood vessels, the skin and other connective tissue. They can make you age a lot quicker! Anything we do to raise our metabolic rate (like exercise) accelerates the production of free radicals.	B12 Colbalbumin	Releases energy from food. Maintains normal structure of nerves. Processes folic acid (which helps make healthy red blood cells).	Animal sources – milk, meat and eggs. Some algae and bacteria can produce B12.	Deficiency -Pernicious Anemia (rare), may be found in vegetarians and vegans. Symptoms are tingling, numbness and memory loss. Excess-body excretes it.

AC1.1 Nutrition: Describe functions of nutrients in the human body - MICRONUTRIENTS

NO

DA

VEGAN

VEGETARIAN

AC1.3 Explain characteristics of unsatisfactory nutritional intake.

Fat Soluble	Needed For (function)	Found In	Deficiency/ Excess
A Antioxidant	 Needed for structure and functioning of the skin and mucous membranes. Cell differentiation (growth and development of the body). Helps with vision in dim light and colour vision Keeping the immune system healthy. 	Dairy Products Dark Green Veg Orange coloured fruit and veg Fish Oils and Liver	Deficiency-Poor vision, night blindness. Excess- stored in the liver and too much can be toxic.
D	 Needed for the absorption of calcium and phosphorus from foods. Healing broken bones. Developing and maintaining healthy bones and teeth. Preventing bone diseases such as rickets and osteoporosis. 	Fish Oils Dairy Products Sun Light Absorption. Often added to cereal and margarine.	Deficiency-Rickets (soft deformed) Osteomalacia (weak bones) Excess: build up of calcium, poor appetite, vomiting
E Antioxidant	 Helps maintain healthy skin and eyes and strengthen the body's natural defence against illness and infection. Forming red blood cells. 	Dairy Products Dark Green veg Nuts	Deficiency- Rare- Age quickly, Wrinkles Skin loses elasticity. Excess- In very large doses may interfere with absorption of vitamin A. Loss of appetite.
ER K	 Needed for clotting of blood and is also required maintaining healthy bones. Infants are given vitamin K at birth. 	Dark Green Veg Fish, liver, fruit	Deficiency- Hemorrhages- ruptured blood vessels. Excess- Unknown

AC1.1 Nutrition: Describe functions of nutrients in the human body - MICRONUTRIENTS

Effects too little (deficiency) Effect of too much (access) Nutrient **Function (need for)** Source Needed to make Haem iron found in meat, Iron deficiency anaemia is the most Side effects of taking high doses Iron common dietary deficiency in the (over 20mg) of iron include haemoglobin in red offal UK. constipation, vomiting. blood cells which Non-haem iron found in Visible Symptoms include tiredness, Very high doses of iron can be fatal, wholegrain foods, leafy green transports oxygen paleness, lethargy. particularly if taken by children, so around the body. vegetables, fortified breakfast Weak and splitting nails. always keep iron supplements out Also removing waste cereals of the reach of children substances from the Iron is only absorbed in the body. presence of vitamin C. **Visible symptoms** Calcium Needed by the body to Dairy foods including milk, Hypercalcemia is a condition in Lack of calcium in children can build strong bones and yogurt, cheese, butter which you have too high a cause Rickets. This is wear Dark leafy green vegetables, concentration of **calcium** in your teeth. children's bones are weak and soft Essential for blood Fish with edible bones blood. causing them to be deformed. including sardines and clotting process and Osteoporosis (brittle bones) in blood pressure. pilchards adults later on in life when bone Non-dairy milks fortified with Essential for nerve signal density is less. transmission and muscle added calcium • To find out more click here contraction. Non-visible symptoms The skeleton contains Bones and teeth weaken, about 99% of the body's • Nerves and muscles don't work calcium properly. Blood will not clot and form a • scrap after an injury. Water retention and swelling Sodium Controls the amount of Salted foods, yeast extract, Visible symptoms: High blood pressure stock cubes, gravies, • Unlikely, but can be caused by water in the body Heart problems Makes nerves and seasonings, snack foods, excessive sweating or Headaches muscles work properly. canned fish, bacon, ham, fast vomiting and diarrhoea Guideline is 6g for adults foods, ready meals, baking • Muscle cramps, weakness 4g for teenagers powder and takeaway foods.

Click here to watch a video on Vitamins and minerals

AC1.3 Explain characteristics of unsatisfactory nutritional intake.

AC1.2 Special Diets: Compare the nutritional needs of different groups of people.

Nutrition through life differs mainly due to the need for energy and protein for growth and development – in younger age groups, growth and development occurs, in older age groups only maintenance of the body is required, therefore protein and energy requirements are reduced.

GENDER affects nutritional requirements after puberty – before puberty male and female requirements are the same. Puberty causes girls to begin menstruation, increasing their iron needs, which remain higher than men until the menopause which occurs around 50 years of age. Generally males are physically larger than females and therefore need to consumer more energy and protein on a daily basis. **PHYSICAL ACTIVITY LEVEL** affects a person's' energy requirements. The more active a person is, the more energy they need. It is recommended that extra energy requirements come from extra starchy carbohydrate in the diet,. Increased PAL could be from having an active job or from playing lots of sport.

 Babies and Toddlers Milk only for first 4-6 months Weaning occurs from 6 months – introduce a wide variety of textures and colours Avoid nuts (choking hazard), salt and sugar. Pre-school children Balanced diet needed – in line with Eatwell Guide from 12 months High needs for energy and protein due to rapid growth and constant movement Full fat dairy products should be consumed Salt and sugar should be avoided 	 Children Balanced diet needed – in line with Eatwell Guide from 12 months High needs for energy and protein due to rapid growth and constant movement 5-a-day is recommended. Energy requirements increase because they grow quickly and become active. Good supply of protein, calcium, iron, vitamin A and D, as part of a healthy, bala Calcium and vit D for healthy tooth development, and strong bones. Limit sugary carbohydrates such as sweets -tooth decay. Fat: small amounts for energy and insulation. Young children small stomachs, small and frequent meals. No room for junk food Children cannot cut food and chew as easily so need easy to eat foods Avoid nuts- choking and allergy risks. Children need plenty of fluid and they should be encouraged to drink regularly, 		
Teenagers Increased needs for iron in teenage girls due to menstruation Calcium intake & vitamin D are really important to ensure Peak Bone Mass is reached – setting up bone health for life. Boys need extra iron initially for growth and muscles but this need decreases after age 19. Boys need more protein and energy than girls due to their later growth spurt Many UK teenagers are lacking in calcium, iron and vitamin A.	Adults Requirements do not change much between the ages of 19 to 50, except during pregnancy and lactation. Well balanced diet modelled on the Eatwell Guide essential. Many UK adults eat too much fat, too much salt and not enough fruit and vegetables.	Elderly Older adults need protein to repair worn out body cel and Vitamin D in order to maintain healthy bones and In winter time, they may need a little more fat in their and Vegetables are important for a good supply of vita Old people may have digestive problems or may have arthritis) or chewing food (because of false teeth). Examples of food suitable for the elderly = Soft foods - one pot meals. A good supply of fibre is needed to prevent constipation Older adults may have a weaker sense of thirst. If needed encouraged to drink regularly.	teeth and iron to keep bloody healthy. diet to provide body warmth. Fresh fruit amins and minerals. difficulty cutting food (because of – boiled potatoes, stew, soup, casseroles, on in the elderly who may be less active

Pregnancy & Lactation

Because the body becomes more efficient at absorption during pregnancy, normal nutritional requirements apply until the last third of pregnancy, when some extra energy and calcium is required. Pregnant and lactating ladies should eat a varied diet rich in fresh fruit and vegetables and wholegrains (in line with the Eatwell Guide). There are some foods to avoid:

- Unpasteurised milk products and undercooked meats/cured meat products they may contain listeria which is harmful to unborn babies
- Pate, liver and liver products due to high vitamin A content (Vitamin A is harmful to unborn babies if eaten in large quantities)
- Swordfish, marlin and shark as they are high in mercury which can be harmful to unborn baby

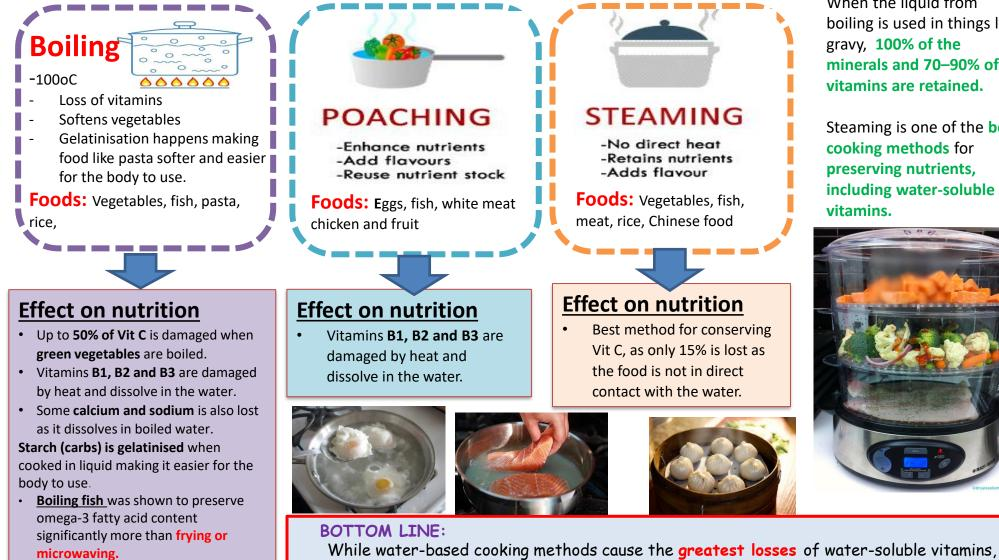
AC1.2 Special Diets: Compare the nutritional needs of different groups of people.

Medical Diets	Religious Diets	Ethical Diets				
 Nut & other allergies Must avoid particular allergen, otherwise an allergic reaction may occur. Serious allergic reactions can result in anaphylaxis and even death. The 14 common allergens which must be declared on menus and food packaging are: Celery, Gluten, Crustaceans, Eggs, Fish, Lupin, Milk, Molluscs, Mustard, Nuts, Peanuts, Sesame, Soya, Sulphites. 	Halal (Muslim) Halal is Arabic for permissible. Halal food is that which adheres to Islamic law, as defined in the Koran. Haram is the opposite to Halal and describes food which is not permitted under Islamic law. Haram items that Muslims will not consumer include pork and all pork products as well a alcohol.	Vegetarian Vegetarians do not eat any flesh – they do not eat meat, poultry or fish/shellfish. Vegetarians do eat dairy products and eggs (lacto-ovo- vegetarian).				
Lactose intolerance - Link to website <u>here</u> People who are lactose intolerant do not make the digestive enzyme which is needed to digest lactose (a milk sugar found in dairy products). If they consume lactose, they will experience digestive discomfort including cramps, excess wind and diarrhoea. Lactose intolerant people can consumer lactose free milk and dairy products or dairy alternatives. They must be careful to ensure they get enough calcium in their diet.	Kosher (Judaism) Judaism instructs its followers to observe a kosher diet, this means no pork. Kosher food also does not mix dairy products and meat in the same meal/course. Foe example, a burger must be served without cheese.	Vegan Vegans avoid consuming any animal products – including milk and dairy products, Protein is a nutrient which can be lacking in a badly planned vegan diet – vegans can eat wholegrain cereals, nuts, beans, lentils and tofu. Calcium may be lacking in a vegan diet – some vegans replace dairy with calcium fortified alternatives such as soya milk or almond milk.				
Coeliac - Link to website <u>here</u> Coeliac disease sufferers react to the presence of gluten, a protein found in wheat flour and wheat flour products. They must avoid consuming gluten. Gluten is present in any wheat flour – alternatives such as	Hindu Followers of the Hindu religion do not eat Beef, as they believe it is a sacred animal.	Pescetarian Pescetarians do not eat meat, but will eat fish and shellfish.				
Coronary Heart Disease - <i>Find out more click <u>here</u></i> People who are diagnosed or at risk of Coronary Heart Disease are currently recommended to adopt a low sugar, low saturated fat, high fibre and fruit and vegetable Mediterranean style diet.	Buddhist Buddhists are usually vegetarian and do not consume meat or fish.	Flexitarian This is a new concept – followers of a flexitarian diet choose vegetarian or vegan diet meal choices for some parts of the week, in order to reduce their carbon foot print. Meat-Free Mondays campaign spearheaded this movement.				
COEliacuk live well gluten free	Dairy free vegan	Diritish Heart Foundation				

AC1.4 Cooking Methods

Nutrient Content Is Often Altered During Cooking

Cooking food improves digestion and increases absorption of many nutrients. For example, protein in cooked eggs is 180% more digestible than in raw eggs. However, several key nutrients are reduced with some cooking methods.



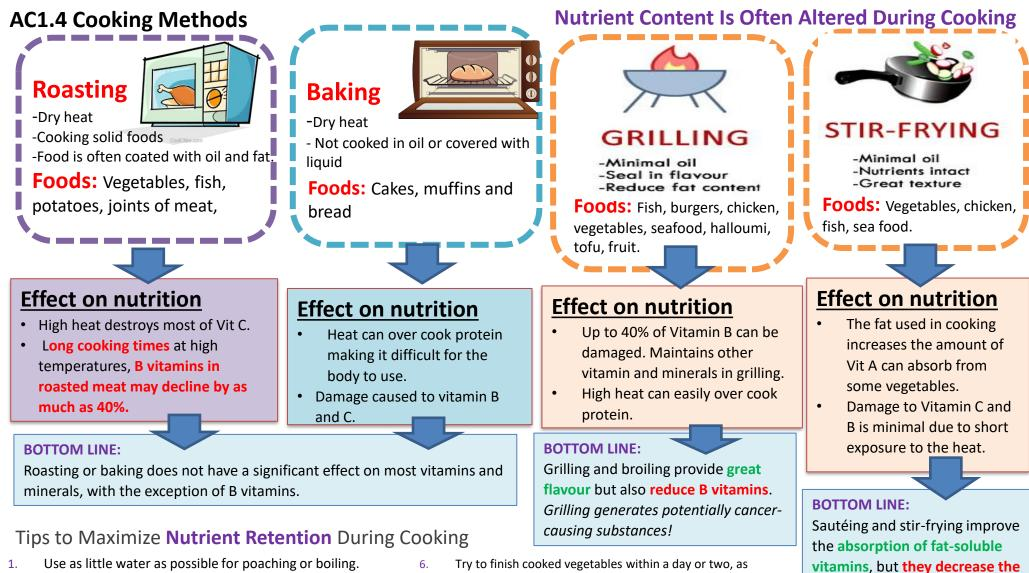
they have very little effect on omega-3 fats (essential fatty acids).

These techniques differ by water temperature:

- Poaching: Less than 82°C.
- Simmering: 85-93°C.
- Boiling: 100°C.

When the liquid from boiling is used in things like minerals and 70–90% of B

Steaming is one of the **best**



- Use as little water as possible for poaching or boiling. 1.
- Consume the liquid left in the pan after 2. cooking vegetables.
- Add back juices from meat that drip into the pan. 3.
- Don't peel vegetables until after cooking them. Better 4. yet,

don't peel at all to maximize fibre and nutrient density.

Cook vegetables in smaller amounts of water to reduce 5. loss of vitamin C and B vitamins.

- 6. Try to finish cooked vegetables within a day or two, as vitamin C content may continue to decline when the cooked food is exposed to air.
- Cut food after rather than before cooking, if possible. 7. When food is cooked whole, less of it is exposed to heat and water.
- Cook vegetables for only a few minutes whenever possible. 8.
- When cooking meat, poultry and fish, use the shortest cooking 9. time needed for safe consumption.
- Don't use baking soda when cooking vegetables. Although it helps maintain colour, vitamin C will be 10. 12 lost in the alkaline environment produced by baking soda.

amount of vit C in vegetables.

AC 2.1 Factors to consider- planning suitable dishes

The price for a meal in McDonalds would be less than in a 2 star restaurant. You are paying for the food, the service and the surroundings.

- Customers with lower disposable income are looking for good value meals at a reasonable price
- Customers with a higher disposable income may be less concerned about the price and want to try more expensive dishes.

Eat out for different reasons

- Special occasions
- Business
- Family meal
- Intimate meal
- Meals on holiday
- Regular
- Tourists
- Meal while travelling

All of these have different needs for food and service dependent on who the customer is and their needs.

- <u>The style of service</u>, i.e. Plate service, counter service, table service, silver service, gueridon service.
- Affects the level of service that the staff provide and the skills needed by the kitchen and front of house staff
- What type of food is going to be served, ie café, fine dining, fast food, family restaurant
- Venue and environment ie plastic tables and chairs would be ok in a fast food establishment but customers for fine dining would expect tables and tablecloths, napkins, cutlery condiments.

You need to comment on as many of these are you can for each of your dishes.

- Table D'Hote menu- Fixed price for 2 or 3 courses with limited choices
- A la carte menu- Dishes are individually priced and cooked to order
- Childrens menu- Familiar foods in child size portions lower price
- **Function menu-** Fixed price menu for parties and groups

All costs must be taken into account when planning to make a profit including ingredient costs, portion sizes, staffing, heating and lighting, laundry. The establishment needs to make a profit

Skills of

staff

Equipment

available

Food in season is readily available and peak of quality and taste, lower prices, less environmental impact in transport and storage

- E.g. strawberries are in season May- September
- E.g. spring lamb February- June

Time of

year

New potatoes April-July

Price of

menu

Type of

provision

Customer

base

- Bramley apples August-December
- Runner beans July September

Foods not in season have to be imported or frozen, lower quality and taste different.

Customers prefer hot food in cold weather, cold food in **hot weather.**

Seasonal events: Valentines day, Easter, Christmas?

Caterer link

Time

available

BBC link

team of skilled chefs to prepare food from scratch and skilled waiting staff to do silver service

A 2 star restaurant needs a

customers' need

Short time for cooking and serving = limited menu **Long** time for cooking and serving = extensive menu

Eg pub food, needs a competent cook to

prepare food and bar or waiting staff to

serve the plates of food

Some items on a menu may need specialist equipment

Pizza ovens

•

- Deep fat fish fryers
- Wok burners
- Tandoor ovens

You can't offer food on a menu if you don't have a way of cooking it If you sell a lot of a dish, you may need to buy something to speed up preparation e.g. electric pasta maker

AC 2.2 The environment

Hospitality and catering organisations need to be aware of environmental issues when running their businesses. **Dishes**

- Preparation and cooking methods
- Ingredients used
- Packaging

Environmental issues

- Conserving energy and water when preparing food
- 3 Rs Reduce, Reuse, Recycle
- Food sustainability and provenance

Using ingredients

- $\hfill\square$ Have the ingredients travelled from far away by
- environmentally damaging transport?
- $\hfill\square$ Have the ingredients been processed and purified using a lot
- of energy carbon footprint
- Ingredients locally produced saving food miles and environmental damage
- Organic ingredients not using excess fertilizer, pesticide or artificial hormones for animals
- Animal welfare e.g. free range or barn eggs, free range meats, organic meats
- Fruits and vegetables and meat produced locally or sustainably
- Ingredients such as cocoa, coffee, syrup produced by fair trade farmers.

Food miles/ Carbon footprint

The distance the food or ingredients travel from production/growing to where it is consumed or sold. Transporting food long distances is harmful to the environment CO2. Some foods can't be grown in this country due to climate. Click on the foot to watch a video. Click here to find out your carbon foot print for food items.



Packaging

- When buying the ingredients, Look for ingredients that have minimum packaging
- Look for ingredients that have packaging that can be recycled
- Use reusable carrier bags to transport the ingredients after buying
- We can recycle the plastic food packaging materials if the label says so
- We can also recycle glass from bottles and jars, paper and cardboard from packaging (recycled paper cannot be used for food products)
- Plastic and polystyrene does not biodegrade so recycling is the best way to dispose of it
- Metal aluminium and steel and foil from cans and foil used in food preparation can be recycled
- Use the recycling bins for packaging.



Preparation and cooking methods

- $\hfill\square$ First in first out with ingredients in the fridge
- lacksquare Do not trim and peel too much off the food- wastes food
- Conserve energy, put more than one thing in the oven, put lids on saucepans, do not put hot food in the fridge, turn off equipment when not using
- $\hfill\square$ Conserve water, use minimum water when boiling (conserves nutrients
 - too) use a bowl or plug when washing up , turn off taps
- □ Save peelings, bones, carcass to make stock, soup or sauce
- Use leftover bread to make breadcrumbs
- Use leftover fruit to make sauce, coulis.







AC 2.2 The environment

Conserving Energy by:

- Keep equipment clean and maintained so it uses less energy including filters on ventilation and refrigeration
- Descale equipment used for boiling
- □ Keep lids on saucepans
- Energy efficient lighting, auto switch off
- Turn off equipment and lights when not in use
- Don't put hot food in fridges, uses more energy to cool down
- Energy efficient boilers etc for hot water, don't have water too hot (above 55 for legionella)
- Replace old equipment with more energy efficient models
- Gas heats up and cools down more rapidly but needs ventilation

Conserving Water by:

- Taps that disperse only short bursts of water
- Motion sensor taps
- Only use minimum water to cook food
- Use a steamer instead of boiling in water
- Reduce flow of taps, use a spray head for washing
- Have taps which turn themselves off
- Use a bowl, keep the plug in when washing up
- Full loads for washing machines and dishwashers
- $\hfill\square$ Serve water on tables at customer's request
- Reduce flow rate to equipment such as potato peelers
- Low flow toilets and showers
- Water metering



Sustainability and Food Provence

Fair Trade foods

are bought directly from the farmer, cutting out the middle men. Farmers receive a fair and stable price for their products.



The RSPCA Assured label makes it easy to recognise products from animals that have had a better life. RSPCA inspect indoor as well as outdoor farms, including free range and organic. They require good water quality and careful handling which ensure the health and welfare of farmed fish.



L/annum

2010/1061

kg

Soil association

Less use of artificial

Crops are grown in

rotation, so less

Animals are not

fertilizers or pesticides.

fertilizer is added to the

soil. No Genetically

modified ingredients.

overcrowded and not

given drugs to make

them grow faster.

ENERG

IE IA

Establishments can Reduce, Reuse and Recycle by: Only buy what is needed for preparation, Storage- check temperatures, use air tight containers label food with dates, use first in first out for ingredients Preparation- do not over trim, use carcasses and trimmings to make soups, stocks and sauces Portion sizes- do not offer excessive portion sizes people will leave lots of food, wastes energy in 1)) preparing food that is not going to be eaten 79 di U Write menus that consider using offcuts such as chicken trimmings used to make a pie Turn dry fruit and veg into powders and seasonings Turn excess fruit and veg into chutneys, sauces, jams, pickles

Freeze leftover food until it is used as ingredient- label

- Keep food in reusable containers
- Serve water in glass bottles or carafes
- Use refillable containers for condiments, salt and pepper, sauces etc instead of single serve
- Reusable table linens and serviettes that need washing
- instead of disposable ones
- Use food not served to make new meals e.g. colcannon with left over potato and green veg, stir fries with small pieces of veg, trifle with left over cake, meringue with left over egg white, soup with veg and meat leftovers, Bread and butter pudding or croutons with bread.
- Recycle sturdy containers for food storage
- Send food waste to be used for compost or animal feed instead of throwing It away
- Recycle used cooking oil. Some companies collect it for free and then turn it into bio diesel
- Recycle paper, cardboard, cans, glass bottles and jars,
 councils collect for recycling
- Buy recycled glass, food grade plastic containers, recycled paper
- Use the recycling bins



ENERGY

SAVING

AC 2.3 How menu meets customer needs- Nutritional

Cooking methods

Some cooking methods add fat, adding too much fat to food increase the calories (energy content) drastically and is also thought to be a risk factor in cardiovascular disease. Cooks should be minimise their use where possible. These include:

- Frying deep (submerging food in hot fat)
- Frying shallow (frying food in 1cm or less of fat in a pan)
- Roasting (cooking in fat in the oven)







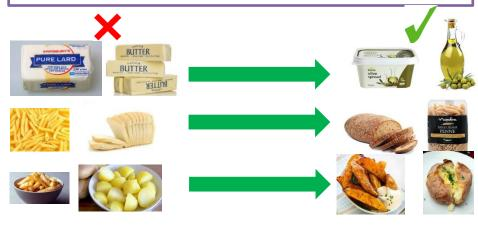
Healthier cooking methods only add small amounts of fat, or do not add fat to food at all. They can be dry (cooking without the use of water) or moist (cooking with water or steam). Healthier cooking methods include:

- Stir frying (cooking quickly in a small amount of oil at v high temps)
- Poaching (cooked gently in simmering liquid)
- Boiling (cooking food submerged in vigorously boiling 'rolling boil' water
- Steaming (holding food above boiling water to be cooked by the steam)
- Grilling on a cooker or on a BBQ (food cooked by radiant heat from a flame or glowing element)
- Baking in the oven (dry heat)
- Stewing (slow-cooking on hob or in slow-cooker with liquid)
- Casseroling (slow-cooking in oven with liquid)
- Braising (slow-cooking pre-sealed meat and vegetables in oven with liquid)



Preparation methods

- Do not add too much extra fat when preparing/marinating or cooking
- Trim fat off excess fat from meat where possible (leaving some is fine for flavour)
- Do not add too much extra salt when seasoning/marinating foods before cooking
- Do not add too much sugar when marinating foods



CHANGE THE INGREDIENTS USED:

- ✓ Avoid saturated fats such as butter, lard and dripping Use heart healthy unsaturated fats such as olive oil, avocado oil
- ✓ Avoid using white flour where possible use wholegrain or brown versions for extra fibre and B vitamins
- $\checkmark\,$ Leave the skin on potatoes for extra fibre and vitamin C
- $\checkmark\,$ Replace cream in recipes with reduced fat crème fraiche
- $\checkmark\,$ Replace mild cheeses with stronger ones, and use less
- ✓ REDUCE sugar content of recipes by using naturally sweet ingredients such as fruits
- ✓ Add extra VEGETABLES, FRUITS, NUTS and SEEDS into recipes where possible, for extra fibre, vitamins and minerals - these can be blended into sauces to 'hide' them for fussy eaters

AC 2.3 How menu meets customer needs- ORGANOLEPTIC

Changes to make dishes healthier can affect OTHER aspects of the finished dishes in several ways....

Organoleptic means the qualities of food that people experience with their senses. There are 5 senses: sight, smell, taste and sound. To enable people to enjoy their food, it is important that the menu planning, preparation, cooking serving food is carried out well so that food is **appetising**.

SIGHT: Appearance and presentation of the meal

- Adding vegetables to a dish to increase fibre, vitamins and minerals may also affect the **colour** of the dish.
- Adding greens such as green peppers or green beans will create a fresher, more vibrant look.
- Adding tomatoes/red peppers to a dish will make it look brighter. Remember – contrast in colours within a dish is good, makes dishes look more appealing and delicious!
- Changing carbs to wholegrain or skin-on versions may also change the colour of the dish, however this time may increase the presence of brown in the dish, which is considered a 'dead' or dull colour, and will need brightening up in other ways...
- Type of serving dishes.
- Garnishing
- Think cut, shape and form of food.
- Make sure plates and dishes are clean
- before serving food, to remove drips and splashes.





TOUCH: Texture (how food feels in the mouth)

- Use fresh food- stale food lose texture e.g. fruit, vegetables and fish.
- Prepare food well to remove edible parts e.g. shell, bones, stalk, tough skin.
- **Cook food well to avoid** unexpected textures e.g. lumps in a sauce, under cooked egg white, under cooked cake.
- **Cook food at correct temperature** and for correct time to allow textures to develop e.g. when melting chocolate, baking cake or bread, frying chicken.
- Reducing fat content in recipe may alter the texture, making it drier or more brittle.
- Adding vegetables or fruits to dishes can bring crunchiness, softness, chewiness.
- Changing the cooking method will also alter the texture frying or roasting food in fat creates crispy crunchy textures, whereas replacing frying/roasting with the healthier methods of steaming, boiling, stewing etc will create soft textures. Grilling and barbecuing will also create chewy/crispy textures.

AC 2.3 How menu meets customer needs- ORGANOLEPTIC

TASTE

- There are 5 basic flavours: salty, sweet, bitter, sour and umami (savoury)
- Use fresh food- stale food loses its flavour.
- Cook food carefully to avoid damaging flavours.
- **Reducing fat** content in recipe may alter the taste it can reduce creaminess aka 'mouth feel'.
- Reducing the fat content of baked goods can also alter the taste making them taste less rich.
- Adding vegetables to dishes can alter the taste in many ways depending on what fruit/vegetables is added – e.g. red peppers will bring sweetness, adding kale will bring an earthy taste, adding broccoli will add a fresh taste etc...
- Changing carbs to wholegrain or skin-on versions will affect the taste, making the dish have a more 'nutty' flavour
- Adapting the cooking method may also change the taste of a dish:
- Steaming or poaching will preserve the flavours of the original food whereas barbecuing or grilling food will also impart charred flavours.
- Sautéing vegetables in butter or oil bring out the flavour.
- Making stock from meat, poultry or fish bones plus vegetables, herbs and spices.
- Roasting root vegetables intensifies their flavour by evaporating water and caramelising the natural sugars they contain.
- Using natural flavours e.g. citrus fruit zest, fresh herbs and spices.
- Avoid using too much flavouring
- Take care with delicate foods like fresh-less is more.

Top tip: always taste test before serving- REMEMER FOOD HYGIENE!



Five Basic tastes



SOUND

- The sound of food can make it more appealing.
- Certain foods you expect to sound in a particular way e.g. crisp to crunch, biscuits to snap and food being fried to make a sizzling sound.
- To preserve these sounds food needs to be cooked and stored correctly to maintain its texture.



SMELL - Aroma

- Use fresh ingredients- stale ones lose ability to produce aromas.
- Using natural foods that produce a strong aroma e.g. fresh/ dried herbs and spices, garlic orange and lemon zest and cooking methods that develop aromas e.g. grilling, roasting, baking and frying.
- Plan and **select combination of foods** to produce a mixture of aromas, but avoid using too many, as the overall effect will be spoiled.

AC 2.3 How menu meets customer needs- Cost

For this part you need to explain how you will keep the costs of the dishes reasonably low . Your reasons could be....

- Buy food in season so it is not imported and expensive
- Buy **food locally** so that you don't have to travel too far to buy it and reduces carbon footprint e.g. support local business.
- Minimise the waste produced in both food and resources.
- **Control the portion** size so that you do not waste food that people are not going to eat and everyone gets the same size portion.
- Not buying ready prepared ingredients because it is cheaper to prepare them from scratch.
- **Buying cheaper** cuts of meat, this can effect the quality and fat content.
- Buy **non branded** food- supermarket own brands are cheaper.
- Freeze left over foods or use in other dishes.
- Store the ingredients at the **correct temperature** so they don't go off.
- Buying organic, free range, fair trade foods will cost more but is better for the environment and improved taste e.g. free range eggs, chicken, chocolate, bananas.

Portion control

Portion control is extremely important. Customers need to feel they are getting 'value for money' and having the same size portion as everyone else.

It helps the caterer when planning (how many portions will these ingredients make?) calculating selling price (how much should I charge to cover costs and make a profit?) and avoids waste.

Using standard recipes can help a caterer by determining how many ingredients will make 10, 20, 30 or more portions. ASDA Butcher's Selection Beef Mince (Typically Less Than 20% Fat) 1kg Price £4.00

- ASDA Butcher's Selection Lean
- Beef Mince
- (Typically Less
- Than 5% Fat)
- 1kg Price £6.19
- ASDA Extra Special Aberdeen Angus Mince 500gPrice £4.00



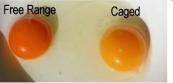






The **quality of the product** can affect it's price and therefore can affect which people choose to purchase it. To the left are three minced beef packets from ASDA. The cheapest is a 20% fat mince, the next a 5% fat mince and the most expensive is made from an Aberdeen angus cow – one of the most luxurious beef products.









AC 2.4 Production Plan – 2 dishes dovetailed together

Mise en pace (preparation)

- Wash hand, tie up hair/ hair net, remove all jewellery
- Clean apron on ٠
- Collect ingredients from the fridge, freezer, store cupboard. ٠
- Weigh and measure .
- Wash vegetables ٠
- Peel and chop
- THINK everything before you combine ingredients.

Special points

- Coloured chopping board use correct colour
- High risk food in fridge until ready e.g. chicken
- Use bridge and claw technique to prevent injury.
- Wash hands to prevent cross-contamination.
- Dough should bounce back when pressed, if not, continue kneading.
- Make sure knives are cleaned separately to prevent cuts.
- Use hot washing up liquid to kill off bacteria such as E. Coli. Temperature of water needs to be
- Use oven gloves to prevent burns.
- Dough needs to double in size, if not prove longer
- Ensure plate is clean to prevent food poisoning.
- ٠ Ensure garnishes are free from soil to prevent contamination from Clostridium Botulinum. Are they cut evenly?
- Wash all vegetable to remove soil and prevent E.coli
- Ensure table top is clean before rolling to prevent cross contamination.
- Temperature of cooked food 75 c for at least 2 minutes using a food probe (kills bacteria)
- Correct storage- fridge, freezer when and why
- Food waste- scrap all mixture off the bowl to prevent this.

Contingences:

- Include spare ingredients encase it goes wrong, a range of serving dishes to choose from.
- Explain what you would do if its not cooked properly i.e. cook it for 5 minutes longer and then test.

Plating and severing (last box on plan)

- Allow at least ten minutes at the end.
- Explain what you will serve it on.

Example of Production Plan

- Ingredients for dish 1
- Starter: Carrot soup with crotons
- 450g carrots peeling and
 - chopped, etc,

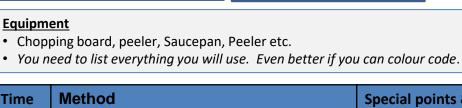
Main: Sheppard's pie

Ingredients for dish 2

250g white potatoes

Special points &

• Etc.



Time	Method	contingences
8.30	Mise en place. Set up table. Collect serving dishes. Peel and chop potatoes. Prepare garnishes and decorations (whip cream, fan strawberries). Chop parsley. Peel and chop onion, dice bacon, chop mushrooms. Tidy table for starter.	Refrigerate perishables (chicken and cream). Potatoes in water to prevent discolouration. Light oven Gas 6 or 200C.
9.00	Gateaux- make sponge using whisking method. (Whisk eggs and sugar till think, fold in flour). Divide between 2 tins.	Fold in gently. Bake- Gas 6 – 20 mins.
9.20	Chicken chasseur, fry chicken to seal. Remove and place on plate. Fry bacon and onion, add flour, tomatoes, stock, puree etc. Re-add chicken pieces and mushrooms. Simmer.	Use tongs to turn chicken. Very low heat for at least 45 mins.
9.40	Check gateaux base- remove from oven if cooked. Turn onto wire rack.	Should feel 'springy' in centre. Use oven gloves.
9.45	Wash up. Put potatoes onto boil, once boiling reduce the heat and simmer. Simmer 20 mins on low heat.	Stir chasseur. Add tsp salt.

